

## Connecting the data to the science: A biostatistician's role in advancing safety knowledge

Jennifer Clark Nelson, PhD Director of Biostatistics Group Health Research Institute

Affiliate Professor of Biostatistics University of Washington

Seattle Symposium October 25, 2016

## "Making America's Results Safe Again"





## "Stronger (Results) Together"





### A biostatistician's role



- More than being a skeptic
- · More than doing fancy math
- For me ...

## SCIENCE

What's the research question of interest?

## METHOD

What's the corresponding statistical question that available data can inform?

## DATA

What kind of data? Of what quality? How much is needed?





shutterstock

## Outline



- Background examples
- What is Sentinel's 'research question'?
- A biostatistician's approach to addressing it

   Building an example method
   Broader lessons learned & implications
   for safety surveillance strategy

## Example #1: Effectiveness of influenza vaccine in seniors



#### How effective is it among those aged 65 years and older?

- Despite U.S. recommendations for annual vaccine, it's highly debated
  Important to know the magnitude of the benefit (to judge need for alternate strategies, e.g., higher dose vaccine)
- •Largest efficacy trial (Govaert et. al. JAMA 1994)
  - Found reduction in risk: RR=0.50 (0.35, 0.61) among 60+ years
  - Restricted to healthy persons
  - Lacked power among 70+ years: RR=0.77 (0.39-1.51)

•Evidence gap = 'real-world' effectiveness among those 65+ years (i.e., among those less healthy) or in oldest subgroups 70+ years

Answers have come from observational health care database studies



Altabase, Riceland -Income "Attabal Princip Principal Raw Bird

the list literativities territal between

Polaria, Directi

A Cohort Study of the Effectiveness of Influenza Vacuue in Older People, Pedistrated Using the United Kingdom Gennul Practice Research Database

Assessed & Testantic Testantic, 7 Station contraction of the product of the state of t

Relation between Influenza Vaccination and Outpatient Visits; Hospitalization, and Mortality in Elderly Persons with

Waters Y. Michell MDI 20016 Louis-Botton, MDX and Stationy Victors, MDM

STUDDING ST	The second second
(103.0.090.9	
Addition presenting affect of utilization and pro-	conception in succession in
E Transmitt & restor? A Londonary S	(internet)

A stress but some til some at the stress but

#### \*\*\*\*\*\*\*\*\*

Influenza Vaccination and Reduction in Hospitalizations for Cardiac Disease and Stroke among the Elderly

Kristin L. Nichol, MD, MPH; J. Wuorenma, RN, BSN; T. von Sternberg, MD

Int Mails. Dissignment Colombia: " Deliving, Whattin,"

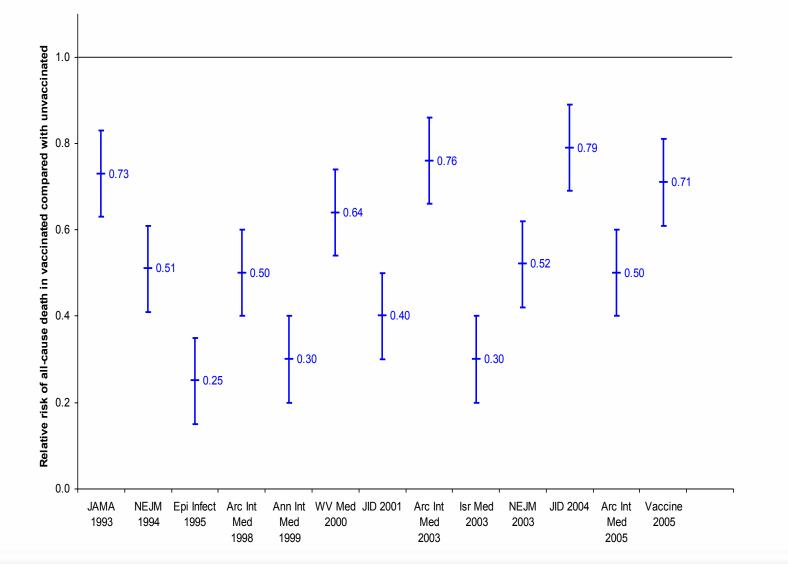
and Science L. Margaret

Influenza Vaccination and Risk of Mortduy. Ammig Adults Hospitalized With

interiori, et aparte 1970 Theorem and Flores decrease, del 101-bio alternati

Annual Revoccination Against influenza and Mortality Risk in Commanity-Dwelling Elderly Persons

## MANY studies show influenza vaccine prevents ~50% of all deaths



9

Group

### These studies fail to explain why...

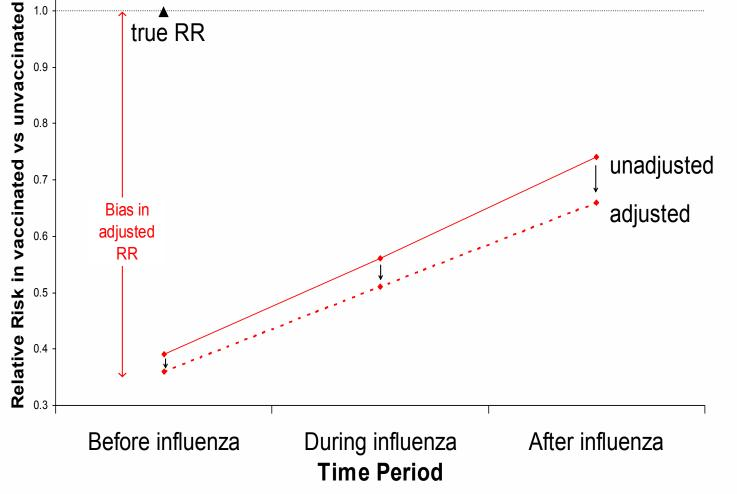


Estimated risk reductions for vaccinated versus unvaccinated seniors are	Not specific to season of the year	The largest apparent vaccine benefit has been found prior to influenza season, when no effect is expected.
	Inconsistent with ecologic data	Despite large increases in vaccination coverage, from 15-20% in 1980 to over 65% in 2001, the incidence of influenza is relatively unchanged.
	Implausibly high	Vaccination could not prevent 50% of deaths even if vaccine were 100% effective since, at most, only 10% of all deaths during influenza season are due to influenza.
	Not specific to seasons with good match between the vaccine and circulating strains	High estimates are observed in mismatch years when there may be little true effect.
	Not specific to events reasonably attributable to influenza infection	Reductions for injury and trauma hospitalization are similar in magnitude to reductions for pneumonia hospitalization.
	In conflict with biologic evidence	Immune response to influenza vaccination declines with age, but estimated risk reductions do not.

## Relative risk of all-cause death before, during, & after influenza season



Null hypothesis - no effect of vaccine



## **Covariates defined by ICD9 codes**



Covariate

Heart disease

Lung disease

Diabetes

Renal disease

Cancer

Others...

ICD9 codes

093, 112.81, 130.3, 391, 393-398, 402, 404, 410-429, 745,746, 747.1, 747.49, 759.82, 785.2, and 785.3

011, 460, 462, 465, 466, 480-511, 512.8, 513-517, 518.3, 518.8, 519.9, and 714.81

250, 251

274.1, 408, 580-591, 593.71-593.73, and 593.9

200-208, 140-198, and 199.1





## Likely source of the problem



- Differences between vaccinated and unvaccinated
  - Preferential use by healthier seniors
  - $\,\circ\,$  Selective under-use by frail seniors
- ICD-9 code methods don't adjust for differences
  - Misclassify chronic disease (e.g., dementia)
  - $_{\odot}\,$  Do not measure disease severity or functional status

Characteristic	% "not diseased" cases (n=34)	% "not diseased" controls (n=203)
Diagnosis of dementia identified by chart review	32	3
Requires assistance for ambulation	56	12
Requires assistance for bathing	32	3
Influenza vaccination	29	78

## Example #2: Safety of combined measlesmumps-rubella-varicella (MMRV) vaccine

- In 2005, FDA licensed MMRV vaccine for children 12-23mos & 4-6 yrs

   To decrease # of injections compared to MMR + V separately
- Prior studies, including pre-licensure data showed
  - Equivalence of immunogenicity (MMRV versus MMR + V)
  - MMRV (vs MMR + V) increases fever & rash w/in 5-12 days after dose 1 (RCT data, 12-23 month-olds)
  - MMR vaccine is associated with febrile seizures w/in 1-2 weeks  $\rightarrow$  1 additional febrile seizure per 3,000-4,000 doses
- Evidence gap = risk of rare AEs (e.g., seizure) for MMRV recipients

#### Should MMRV replace separate injections of MMR + V?

## Vaccine Safety Datalink: Near-real time safety surveillance (2006-2008)



- Led by Kaiser Permanente Northern California (N Klein)
- Sequentially monitored targeted AE's during MMRV uptake (12-23mos)
  - $\,\circ\,$  Pre-specified a few AE's of interest (e.g., seizures w/in 0-42 days)
  - Used historical MMR comparators (some also received V)
  - Each week, captured vaccine & AE data and conducted Poissonbased maximized sequential probability ratio tests (RR=1 vs RR>1)
- After 43,353 MMRV doses: seizure signal detected; 7-10 day clustering
- Follow-up 'end-of-surveillance' analysis confirmed the result
  - $_{\odot}$  Compared MMRV vs concurrent recipients of MMR + V
  - Validated presumptively-defined seizures with chart review
  - RR=~2 (1 additional seizure per 2,000 MMRV doses vs MMR + V)
- Interim data from independent study supported result (Jacobsen et. al.)

   Merck-sponsored EHR database study in Kaiser Southern CA

## Policy implications: Advisory Committee on Immunization Practices (ACIP)

#### At licensure in Sept 2005

- ACIP recommended a preference for MMRV over MMR + V
- February 2008: based on VSD surveillance & Merck interim data
  - ACIP changed the preference language ("<u>no preference</u>")
  - $_{\odot}\,$  Recommended work group to conduct in-depth evaluation
- June 2009: based on 2 unpublished post-licensure studies, prelicensure data, MMR+V literature, epidemiology/medical/psychosocial importance of seizure, program implementation, provider and parental attitudes regarding multiple injections and MMRV seizure risk
  - <u>Dose 1</u>: ACIP <u>recommended MMR + V</u> unless parent prefers MMRV after explanation of the benefits and risks of both options
  - <u>Dose 2</u>: ACIP expressed <u>preference for MMRV</u>



Alverhal Same' of Epidemicagy O Tra Autor 2013. Full-heatry Celord University Press on head of the Johns Happon Standary Scinci of Public Heath, All 1996. Reserved: For permissions, Jacob a med Standard permission of Eq. com. Vo. 117, No. 2 CO. 10.1083/apchas.217 Advance Access publication January 6, 2013

Practice of Epidemiology

Adapting Group Sequential Methods to Observational Postlicensure Vaccine Safety Surveillance: Results of a Pentavalent Combination DTaP-IPV-Hib Vaccine Safety Study

Jenniter C. Nelson\*, Onchee Yu, Clara P. Dominguez-Islas, Andrea J. Cook, Do Peterson, Sharon K. Greene, W. Katherine Yih, Matthew F. Daley, Steven J. Jacobsen, Nicola P. Klein, Eric S. Weintraub, Karen R. Broder, and Lisa A. Jackson

\* Contempondencer to D1: Jonnifar C, Nellion, Biostatistice Unit, Group Health Research Institute, 1730 Minur Avenue, Suite 1600, Soathe, WA (#101 (e-mail: helpon // Optic.org).

Initially automitted September 7, 2011; accepted for publication March 29, 2012.

To address gaps in teditional posticensule vaccine safety surveillance and to promote tipid signal identification, new prospective monitoring systems using large health-care database ophots have been developed. We newly adapted clinical trial group anguintial methods to this observational sating in an original safety sludy of a combination diphthesia and listanus toxolds and sostular pertussis adsorbed (DTaP), inactivated policyline (IPV), and Haerophilus influences type b (Hib) conjugate vaccine (DTaP-IPV-Hib) among children within the Vaccine Safety Datalink population. For each prespective factores, we conducted 11 sequential Policion-based likelihood ratio tests during September 2008-January 2011 to compare DTaP-IPV-Hib vaccines with historical recipients of other DTaP-containing vaccines. No increased risk was detected among 149,337 DTaP-IPV-Hib vaccines versus historical comparators for any outcome, including medically standed fever, eetum, meningifisiencephalite/myelite, nonaruphylactic betrows altergic reaction, anaptytees, dak of medically attended fever, was





## **Key ingredients for success**



- Asked a tractable scientific question
  - Well-defined, homogenous population (healthy infants)
  - Correctly classified outcomes and outcome timing (PPV 95%+)
    - Acute (time-varying exposure/confounding NOT issues)
    - Severe (requires health care utilization, so NOT missing)
  - Simple, well-documented vaccine exposure (Mulloolly, AJE 1999)
- Sites knew their data (and each other) very well
  - $_{\odot}\,$  Same 3-10 databases used to study vaccine safety since 1990
    - Well established trust and data sharing infrastructure
  - Practicing clinicians who 'generate' the data (& their idiosyncrasies)
  - o Routine 'general purpose' quality checking (Madziwa 2016)
  - $\circ\,$  Periodic in-depth, targeted, 'question-driven' quality assessments
    - Mullooly (1999, 2004, 2008), Shui (2009), Thyagarajan (2013)
- Applied pre-defined principled methods
  - Question-driven, simple, scalable, transparent, and reproducible



## **Vision for Sentinel**

"...a national electronic system that will transform FDA's ability to track the safety of drugs, biologics, and medical devices once they reach the market."

"...aims to develop and implement a proactive system that will complement existing systems that the Agency has in place to track reports of adverse events."

"...enables FDA to actively query diverse automated healthcare data holders—like EHR systems, administrative and insurance claims databases, and registries—to evaluate possible medical product safety issues quickly and securely."

http://www.fda.gov/Safety/FDAsSentinelInitiative

## Should MMRV replace separate injections of MMR + V?



- Led by Kaiser Permanente Northern California (N Klein)
- Sequentially monitored targeted AE's during MMRV uptake (12-23mos)
  - $_{\odot}$  Pre-specified a few AE's of interest (e.g., seizures w/in 0-42 days)
  - Used historical MMR comparators (some also received V)
  - Each week, captured vaccine & AE data and conducted Poissonbased maximized sequential probability ratio tests (RR=1 vs RR>1)
- After 43,353 MMRV doses: seizure (within 7-10 days) signal detected
- Follow-up 'end-of-surveillance' analysis with more data confirmed this
  - Compared MMRV vs concurrent recipients of MMR + V
  - $_{\odot}\,$  Validated presumptively-defined seizures with chart review
  - Estimated RR=~2 from both surveillance and follow-up data
- Interim data from independent study supported result (Jacobsen et. al.)

   Merck-sponsored EHR database study in Kaiser Southern CA

## Risk of Febrile Seizure 7-10 days after MMRV Compared with MMR + V



(83,107 MMRV and 376,354 MMR + V doses: 2000-08)

Analyses Incorporates Chart-Confirmation Rate?	Relative Risk*	95% Confidence Interval	P Value
Νο	1.98	1.43-2.73	<0.0001
Yes	2.04	1.44-2.90	<0.0001

#### Risk Difference 4.3/10,000 doses (95% CI 2.6-5.6)

## For every ~2,300 MMRV doses given instead of MMR + V, 1 additional febrile seizure will occur 7-10 days after vaccination.

\*Poisson Regression adjusted for age, VSD site and each year and each respiratory season.

## Building a new method



- Focuses on decision-relevant safety target of inference
  - o Risk difference (RD) for a binary event and concurrent controls
- Is proactive and quick
  - <u>Group sequential monitoring</u> to allow early and routine estimation and testing as new users/data are observed
    - $\checkmark$  Unifying family of sequential boundaries (Kittelson et al. 1999)
  - Incorporates <u>confounders</u> w/propensity score (PS) weights
  - Employs exact (permutation) testing to account for <u>rare events</u>
- Acknowledges national, multi-site nature of the data
  - <u>Site-stratified</u> to address heterogeneity
    - ✓ Site-specific PS model & PS-weighted linear (RD) regression
    - $\checkmark$  Accounts for differences in variability of PS by site
- Allows secure data analysis
  - o <u>Meta-analytic</u> approach requiring summary data only

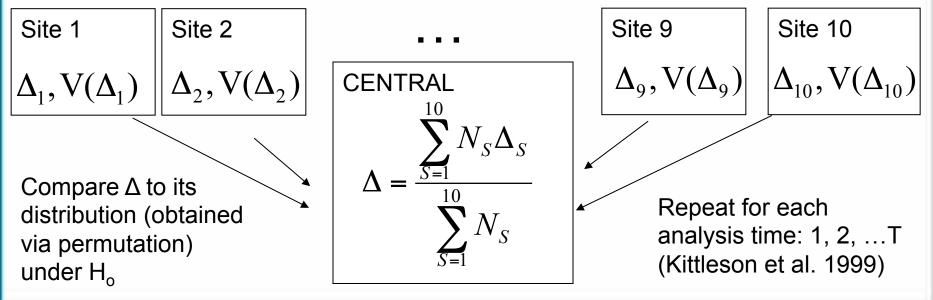
### How does it do all this?



- 1. Construct site-specific PS using logistic regression  $\hat{e}_{si} = P(x | Z)$
- 2. Calculate a site-specific adjusted IPTW risk difference  $\Delta_s$  & variance
  - $V(\Delta_s)$ , incorporating estimation of the PS (Lunceford & Davidian 2004)

$$\Delta_{S} = \left(\sum_{i=1}^{N_{s}} \frac{X_{si}}{\hat{e}_{si}}\right)^{-1} \sum_{i=1}^{N_{s}} \frac{X_{si}Y_{si}}{\hat{e}_{si}} - \left(\sum_{i=1}^{N_{s}} \frac{1-X_{si}}{1-\hat{e}_{si}}\right)^{-1} \sum_{i=1}^{N_{s}} \frac{(1-X_{si})Y_{si}}{(1-\hat{e}_{si})} = \hat{\mu}_{s}^{E} - \hat{\mu}_{s}^{U}$$

3. Sites send these to a central location with total sample size



## Comparison of methods for MMRV vaccine safety (VSD & Sentinel data)



- Original VSD active surveillance using <u>historical controls</u>
  - Signaled after 43,353 MMRV doses
  - Adjusted RR=~2 using Poisson MaxSPRT (continuous testing method)
- VSD follow-up analysis using <u>concurrent controls</u> + <u>chart review</u>
  - Adjusted RR of 1.98 (& adjusted RD of 4.3 per 10K vaccinated)
  - 83,107 MMRV and 376,354 MMR+V with chart reviewed outcomes
- Sequential RD estimation using concurrent controls, 4 Sentinel sites
  - Signaled after 17,321 MMRV doses
  - Adjusted RR of 2.86 and RD of 5.2 (metric upon which signal based)
- Sequential logistic regression, concurrent controls, 4 Sentinel sites:
  - Used aggregated (grouped) data by categorical exposure & confounders
  - Signaled after 48,233 MMRV doses
  - Adjusted OR of 2.37 (metric upon which signal was based) & RD of 5.3

## Recap



- Focuses on decision-relevant safety target of inference
  - Signals based on interpretable risk difference (RD)
  - $\,\circ\,$  Is also statistically appealing
    - $\checkmark$  More stable than ratio measures when events are rare
    - $\checkmark$  More powerful and faster detection than ratio measures
- Is proactive and quick
  - $_{\odot}\,$  Uses sequential monitoring for early and routine assessments
  - Can incorporates (many) confounders using PS weighting
  - $_{\odot}\,$  Borrows RCT methods but relaxes usual large sample assumptions
- Acknowledges national, multi-site nature of the data
  - $\circ$  Uses site-stratification to address (likely) heterogeneity
- Allows secure data analysis
  - Meta-analytic approach requiring summary data only

# Successful use of health care data is a balancing act



#### **Strengths**

- Less costly studies
- Large samples
- •"Real world"
- •Near complete outpatient prescription data
- •Near complete outpatient and inpatient diagnoses and procedures
- No recall bias or

non-response

•With infrastructure investment, ease of data access

### Limitations

- Requires health encounter (selection)
- Generalizable? (insured only)
- Data influenced by formularies, practice patterns, software (ICD-10)
- Missing data (disease severity, onset, OTC meds, SES, diet)
- Misclassification (rule out diagnoses, disease onset date)
- Long-term follow-up? (turnover rate ~20-30% a year, hard to track in people and out of systems)
- Getting more data can be challenging (cannot contact study subjects, access to medical charts?)

## Conclusions



- The role of health care data in addressing regulatory questions is complicated, uncertain, rapidly evolving, and depends on the question.
- Success will require us to...
  - o Zero in on tractable questions (develop smart ways to identify them)
  - Deeply understand the data (how they arise & their limitations)
    - Involve (fewer) data partners with richest, highest quality data
    - Have well established trust and data sharing infrastructure
    - Integrate expertise from practicing clinicians who 'generate' the data with sound epi design & statistical analyses
    - Get supplemental data from other sources when needed
  - o Use pre-defined principled methods
    - Question-driven, simple, transparent, and replicable
  - $\circ\,$  Make appropriate interpretation based on level of evidence provided
- Biostatisticians have a central role to play

## Acknowledgements



- Group Health Research Institute / University of Washington
  - Andrea Cook, Rob Wellman, Onchee Yu, Denise Boudreau
  - Lisa Jackson, Mike Jackson, Susan Heckbert, Bruce Psaty, & Noel Weiss
- Centers for Disease Control and Prevention
  - o Eric Weintraub, Nicky Klein
- Harvard Medical School & Harvard Pilgrim Health Care
  - o Susan Gruber
- Food and Drug Administration
  - Michael Nguyen, Estelle Russek-Cohen, Azadeh Shoaibi, & Ram Tiwari


#### **Funding**

This work was supported by a subcontract with America's Health Insurance Plans (AHIP) under contract 200-2002-00732 from the Centers for Disease Control and Prevention and a Mini-Sentinel subcontract with Harvard Pilgrim Health Care under contract HHSF223200910006I from the FDA.

### References



- Klein N for the Vaccine Safety Datalink MMRV team. Evaluation of MMRV and febrile seizures: updated VSD analyses with chart review results. Presented at ACIP meeting; June 25, 2009; Atlanta, Georgia. <u>http://www.cdc.gov/vaccines/recs/ACIP/slides-jun09.htm</u>. Accessed 7/25/2016
- Jacobsen SJ, Ackerson BK, Sy LS, et al. Observational safety study of febrile convulsion following 1<sup>st</sup> dose MMRV vaccine in a managed care setting. *Vaccine* 2009;27:4656--61.
- Nelson JC, Yu O, Dominguez C, et. al. Adapting group sequential methods to observational postlicensure safety surveillance: Results of a pentavalent combination DTaP-IPV-Hib vaccine safety study. *Am J Epidemiol.* 2013; Jan 15;177(2):131-41
- Mullooly JP, Drew L, DeStefano F et al., Quality of HMO vaccination databases used to monitor childhood vaccine safety. Vaccine Safety Datalink Team. *Am J Epidemiol*. 1999; Jan 15;149(2):186-94.
- Mullooly JP, Drew L., DeStefano F et al., Quality assessments of HMO diagnosis databases used to monitor childhood vaccine safety. *Methods Inf Med*. 2004;43(2):163-70.
- Mullooly JP, Donahue JG, DeStefano F et al., Predictive value of ICD-9-CM codes used in vaccine safety research. *Methods Inf Med*. 2008;47(4):328-35.
- Shui I, Shi P, Dutta-Linn MM et al. Predictive value of seizure ICD-9 codes for vaccine safety research. *Vaccine* 2009; 27: 5307-12.
- Thyagarajan V, Su S, Gee J, et al. Identification of seizures among adults and children following influenza vaccination using health insurance claims data. *Vaccine* 2013; 31(50):5997-6002.
- Madziwa L on behalf of the Vaccine Safety Datalink Data Management Working Group. ICD-10: Early insights. Group Health Research Institute Data Analytics Fair, September 28, 2016, Seattle WA.
- Lunceford JK, Davidian M. Stratification and weighting via the propensity score in estimating causal treatment effects: a comparative study. Stat Med. 2004;23(19):2937-60
- Kittelson JM, Emerson SS. A unifying family of group sequential test designs. Biometrics. 1999;55:874-82





© 2013 Group Health Cooperative and Group Health Options, Inc.