# EHR-based Phenotyping in the Presence of Patient-Driven Observation Processes

Rebecca Hubbard

Dept. of Biostatistics, Epidemiology & Informatics University of Pennsylvania rhubb@upenn.edu

October 23, 2018 3<sup>rd</sup> Seattle Symposium on Healthcare Data Analytics

R. Hubbard (DBEI – UPENN)

EHR-based Phenotyping



- Jing Huang
- Jinbo Chen
- Yong Chen
- Grace Choi
- Joanna Milton
- Arman Oganisian

This work was partially supported through a Patient-Centered Outcomes Research Institute (PCORI) Award (ME-1511-32666). All statements in this presentation, including its findings and conclusions, are solely those of the authors and do not necessarily represent the views of PCORI, its Board of Governors or Methodology Committee.

- Data provenance refers to the process by which data come to be captured in the EHR
- Unlike data from a designed study, the data capture process in EHR-based studies is entirely outside the control (and often awareness) of the researcher
- Challenging aspects of data provenance for research include
  - Availability, type, and amount of data varies across patients
  - Clinical practices including frequency of visits, data that are recorded, tests that are ordered, etc may vary across clinics

- Phenotype = collection of characteristics describing a patient
- Motivated by lack of gold-standard for many patient characteristics of interest
- Need ways to deduce characteristics that are not explicitly recorded
- The complexities of data provenance create challenges for phenotyping
  - Patient-driven observation: Different data available for each patient, availability of data may be related to phenotype

- Discuss challenges and alternative approaches for EHR-based phenotyping
- Propose a latent phenotyping model accounting for patient-driven observation
- Apply to the setting of T2DM using data from the PEDSnet federation, collection of children's hospitals participating in PCORI-funded network

- Most of the existing literature on EHR-derived phenotyping relies on "clinical decision rules"
- Algorithm based on clinical knowledge of the phenotype and coding practices
  - Simple or complex
  - Including one data element or many
  - May include a time component
- May incorporate structured data as well as unstructured data, often via NLP

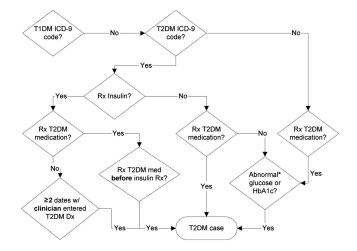
- Clinical experts develop a list of potential variables
  - May include condition of interest, symptoms, co-morbidities, common treatments
- Translate list into corresponding structured codes (e.g., ICD-9/10, SNOMED, CPT)
- Extract all occurrences of these codes from structured data
- Apply NLP to unstructured (narrative text) data
- Evaluate performance relative to gold-standard from manual chart review

# Example: Rule-based Phenotyping for T2DM

Variable type	Examples	Format
Diabetes diagnosis		ICD-9/10 codes
	<ul> <li>T2DM</li> </ul>	
	• T1DM	
	DM NOS	
Medications	• Insulin	Prescribing data
	Metformin	
	• Wetformin	
Co-morbidities		ICD-9/10 codes
	<ul> <li>PCOS</li> </ul>	
	Obesity	
Biomarkers		Procedure codes for
	Glucose	test administration;
	• HbA1c	numerical results

R. Hubbard (DBEI – UPENN)

# Example: T2DM Rule

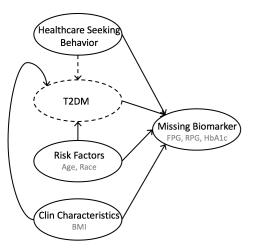


Kho et al. J Am Med Inform Assoc 2012;19:212-218

R. Hubbard (DBEI - UPENN)

# MNAR missingness mechanism

- Missingness likely depends on underlying T2DM status directly
- Risk factors may influence missingness through T2DM (symptoms) or directly (screening)
- Patients' interaction with the healthcare system also affects observation process
- Example of patient-driven observation



- As an alternative to rule-based phenotyping, we proposed a latent variable approach
- Assume each patient has an unobserved true phenotype  $Y_i$
- Observable characteristics  $X_i$  (biomarkers, codes, medications) arise from distributions conditional on  $Y_i$ ,  $f(X_i|Y_i = k)$
- Missingness in biomarkers also incorporated as an observable characteristic conditional on  $Y_i$ ,  $f(R_i|Y_i = k)$
- $Y_i$  arises from Bernoulli $(\theta_i)$
- Estimates of θ<sub>i</sub>|X<sub>i</sub> can be used as continuous measures of predicted probability of phenotype

Hubbard et al. 2018. A Bayesian latent class approach for EHR-based phenotyping. *Statistics in Medicine*. doi:10.1002/sim.7953.

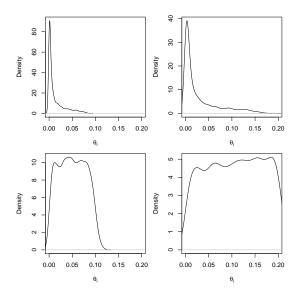
- We applied this approach to an EHR-derived data set from two PEDSnet sites
- Children age 10-18 years, at least two clinical encounters between 2001-2017 separated by at least 3 years
- On at least one occasion BMI z-score in excess of the 95th percentile for age and sex
- Cohort consisted of 32,553 children from site A and 24,342 children from site B

# T2DM Predictors in PEDSnet cohort

Site A	Site B	
N = 32,553	N = 24,342	
Mean (SD)	Mean (SD)	
95.0 (35.0)	101.8 (44.5)	
5.8 (1.2)	6.0 (1.4)	
N (%)	N (%)	
2,411 (7.4)	4,617 (19.0)	
357 (1.1)	1,460 (6.0)	
360 (1.1)	691 (2.8)	
408 (1.3)	787 (3.2)	
164 (0.5)	365 (1.5)	
6,382 (19.6)	8,204 (33.7)	
29,057 (89.3)	18,630 (76.5)	
111 (0.3)	207 (0.9)	
	N = 32,553 Mean (SD) 95.0 (35.0) 5.8 (1.2) N (%) 2,411 (7.4) 357 (1.1) 360 (1.1) 408 (1.3) 164 (0.5) 6,382 (19.6) 29,057 (89.3)	

	Site A		Site B	
	Posterior	95% CI	Posterior	95% CI
	Mean		Mean	
Mean shift in glucose	135.24	(131.21, 139.25)	141.24	(138.87, 143.59)
T2DM code sensitivity	0.20	(0.16, 0.24)	0.26	(0.23, 0.29)
T2DM code specificity	1.00	(1.00, 1.00)	0.99	(0.99, 0.99)
Endocrinologist code sensitivity	0.95	(0.93, 0.97)	0.98	(0.97, 0.99)
Endocrinologist code specificity	0.94	(0.94, 0.94)	0.84	(0.83, 0.84)
OR missing glucose	0.38	(0.31, 0.46)	0.20	(0.17, 0.23)

#### Posterior density for T2DM



R. Hubbard (DBEI – UPENN)

- Phenotyping is a fundamental first-step in EHR-based research
- Efforts should be made to improve phenotypes
  - Consider routine practice for how patients are treated and how frequently
  - Consider heterogeneity in clinical practice
  - Incorporate information on intensity of interaction with healthcare system
- A useful feature of our proposed approach is that it provides information on the predicted phenotype and a measure of its uncertainty
- Approaches are currently in development to improve incorporation of imperfect phenotypes into subsequent analyses

Thank you! Questions?

